Increased removal of cadmium by *Chlamydomonas reinhardtii* modified with a synthetic gene for γ -glutamylcysteine synthetase

René Piña-Olavide, Luz M. T. Paz-Maldonado, M. Catalina Alfaro de la Torre, Mariano J. García-Soto, Angélica E. Ramírez-Rodríguez, Sergio Rosales-Mendoza, Bernardo Bañuelos-Hernández, Ramón Fernando García de la Cruz*

Facultad de Ciencias Químicas, Universidad Autónoma de San Luis Potosí, San Luis Potosí, México.

Supplemental Material

Figure S1. pH of the media with cadmium during the growth of *C. reinhardtii* WT (a) and its transformed clone RPO2 (b).

Figure S2. Cadmium remaining in solution during the growth of *C. reinhardtii* WT (a) and its transformed clone RPO2 (b) in media with cadmium.

Figure S3. Cadmium removed by *C. reinhardtii* WT (a) and its transformed clone RPO2 (b) during their growth in media with cadmium.

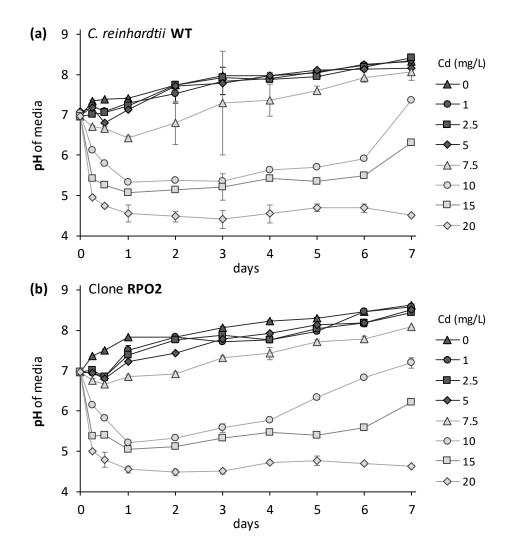


Figure S1. pH of the media with cadmium during the growth of *C. reinhardtii* WT (a) and its transformed clone RPO2 (b).

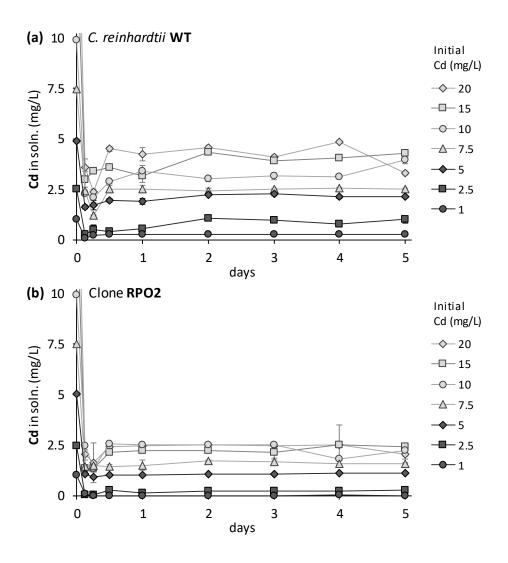


Figure S2. Cadmium remaining in solution during the growth of *C. reinhardtii* WT (a) and its transformed clone RPO2 (b) in media with cadmium.

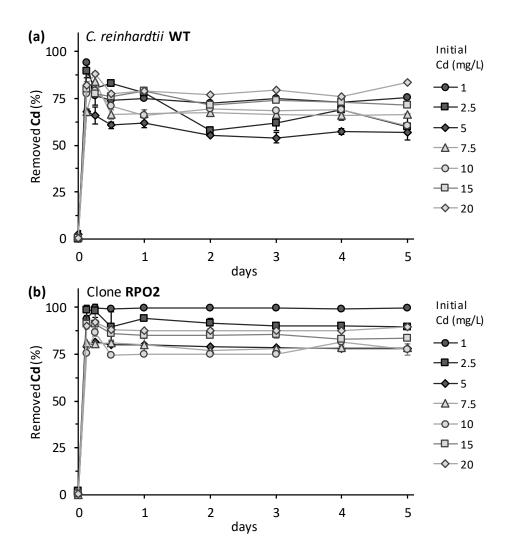


Figure S3. Cadmium removed by *C. reinhardtii* WT (a) and its transformed clone RPO2 (b) during their growth in media with cadmium.